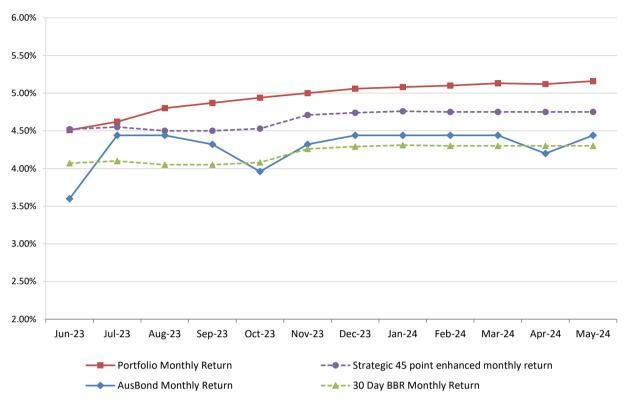
## **Attachment B**

## Investment Performance as at 31 May 2024

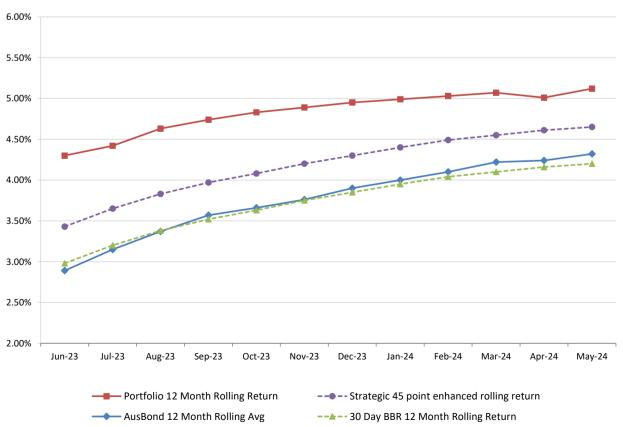
Monthly Results

Actual Portfolio vs Strategic Enhanced Benchmark vs AusBond Benchmark vs 30 Day BBR Benchmark

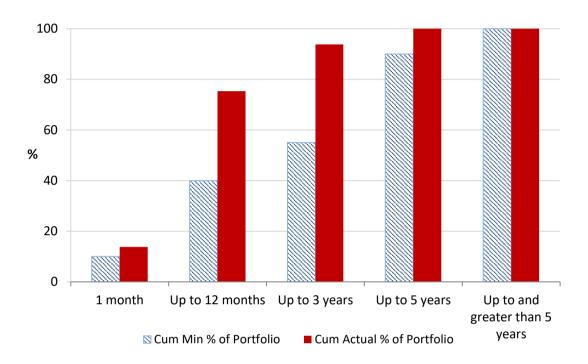
May 2024



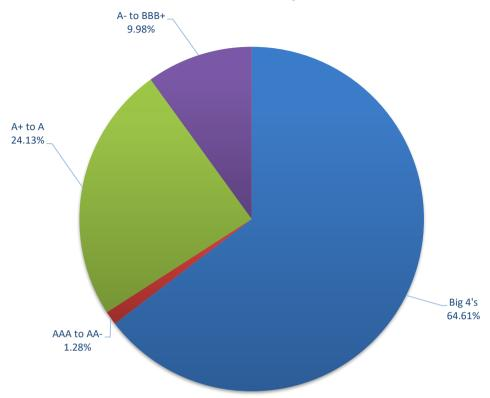
12 Month Rolling Averages
Actual Portfolio vs Strategic Enhanced Benchmark vs AusBond Benchmark vs 30 Day BBR Benchmark
May 2024



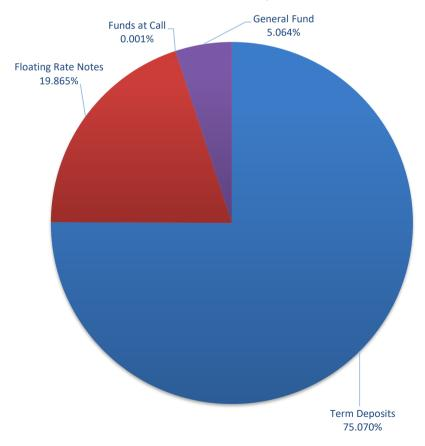
Portfolio Liquidity - Minimum Allocations as at 31 May 2024



## Risk Profile as at 31 May 2024



## Risk Profile as at 31 May 2024



| INVESTMENT AND CASH DISTRIBUTION BY FINANCIAL INSTITUTION |   |        |                 |                  |
|---|---|--------|-----------------|------------------|
|   | as at 31 May 2024                                     |        |                 |                  |
| Institution Category                                      | Financial Institution                                 | Amount | Financial Inst. | Institution Cat. |
|   |   | \$M    | %               | %                |
| Australian Big 4 Bank                                     | ANZ Bank  | 38.0   | 4.9             |                  |
| (and related institutions)                                | Commonwealth Bank                                     | 116.3  | 14.9            |                  |
|   | National Australia Bank                               | 128.9  | 16.5            |                  |
|   | Westpac Banking Corporation                           | 220.4  | 28.3            |                  |
| Big 4 Total   |   | 503.5  |                 | 64.              |
| Other Australian ADIs                                     | Bank Australia Limited                                | 9.5    | 1.2             |                  |
| and Australian subsidiaries                               | Bank of Queensland                                    | 18.0   | 2.3             |                  |
| of foreign institutions                                   | Bendigo & Adelaide Bank                               | 36.5   | 4.7             |                  |
|   | Great Southern Bank (formerly Credit Union Australia) | 6.5    | 0.8             |                  |
|   | ING Bank  | 96.5   | 12.4            |                  |
|   | Suncorp Bank  | 77.5   | 9.9             |                  |
|   | Macquarie Bank Ltd                                    | 14.0   | 1.8             |                  |
|   | Northern Territory Treasury Corporation               | 10.0   | 1.3             |                  |
|   | Newcastle Greater Mutual Group Ltd                    | 7.3    | 0.9             |                  |
| Other ADI Total   |   | 275.8  | •               | 35.              |
| Grand Total   |   | 779.3  | 100.0           | 100.             |